BMW Media Information 10/2019 Page 1

Specifications.The new BMW X5 M. X5 M.



		BMW X5 M	
Body			
No of doors/seats		5/5	
Length/width/height (unladen)	mm	4938 / 2015 / 1747	
Wheelbase	mm	2972	
Track, front/rear	mm	1699 / 1688	
Ground clearance	mm	212	
Turning circle	m	12.8	
Fuel tank capacity	approx. I	83	
Engine oil 1)		10.0	
Weight, unladen, to DIN/EU	kg	2310 / 2385	
Max load to DIN	kg	690	
Max permissible weight	kg	3000	
Max axle load, front/rear	kg	1410 / 1630	
Max trailer load, braked (12%)/unbraked	kg	3000 / 750	
Max roofload/max towbar download	kg	100 / 140	
Luggage comp capacity	I	650 – 1870	
Air resistance	c _d x A	0.38 x 2.99	
Power Unit			
Config/No of cyls/valves		V/8/4	
Engine technology		TwinPower Turbo technology with cross-bank exhaust manifold: M TwinScrol rin turbocharger, indirect charge air cooling, High Precision Injection (maximum injection pressure: 350 bar), VALVETRONIC fully variable valve timing, Double-VANOS variable camshaft timing	
Effective capacity	CC	4395	
Stroke/bore	mm	88.3 / 89.0	
Compression ratio	:1	10.0	
Fuel		RON 98 (min. RON 91)	
Max output	kW/hp	441 / 600	
at	rpm	6000	
Max torque	Nm	750	
at	rpm	1800 – 5600	
Electrical System			
Battery/installation	Ah/–	105 / luggage compartment	
Driving Dynamics and Safe	ty		
Suspension, front		Adaptive M suspension with double wishbone axle in lightweight aluminium construction, M-specific kinematics and elastokinematics, Variable Damper Control	
Suspension, rear	Adaptive M suspension with five-link axle in lightweight aluminium construction, M-specific elastokinematics, Variable Damper Control		
Brakes, front		M compound brakes, vented, with six-piston fixed callipers	
Brakes, rear		M compound brakes, vented, with single-piston floating callipers	
Driving stability systems		Standard: DSC incl. ABS, ASC and M Dynamic Mode (MDM), can be switched ff; CBC (Cornering Brake Control), DBC (Dynamic Brake Control), Dry Braking function, Start-Off Assistant, Active M Differential, DSC linked with M xDrive all-wheel drive	
Safety equipment	ра	tandard: airbags for driver and front passenger, side airbags for driver and front ssenger, head airbags for front and rear seats, three-point inertia-reel seatbelts on all seats with belt stopper, belt latch tensioner and belt force limiter in the front, crash-active front head restraints, crash sensors, tyre pressure indicator	
Steering		Electric Power Steering (EPS) with M-specific Servotronic function and variable sport ratio	
Steering ratio, overall	:1	13.0	
Tyres, front/rear		295/35 ZR21 107Y XL	
Rims, front/rear		315/35 ZR21 111Y XL 10.5J x 21 light-alloy	
		11.5J x 21 light-alloy	

BMW X5 M

Power Transfer

M xDrive intelligent all-wheel drive, central transfer case with fully-variable multiplate clutch, fully-variable torque distribution between front and rear axle, rear differential with fully-variable Active M Differential, locking effect 0 – 100 per cent

17.2 - 16.5

11.0 - 10.5

Transmission		
Type of transmission		Eight-speed M Steptronic transmission with Drivelogic, transmission oil cooling
Gear ratios I	:1	5.000
II	:1	3.200
III	:1	2.143
IV	:1	1.720
V	:1	1.313
VI	:1	1.000
VII	:1	0.823
VIII	:1	0.640
R	:1	3.478
Final drive	:1	3.154
Performance		
Power-to-weight ratio (DIN)	kg/kW	5.2
Output per litre	kW/l	100.3
Acceleration 0–100 km/h	S	3.9
Acceleration 0-200 km/h	S	13.5
Top speed	km/h	250 / 290 ²⁾
BMW EfficientDynamics		
BMW EfficientDynamics		Brake Energy Regeneration, Electric Power Steering, Auto Start Stop function,
standard features		Optimum Shift Indicator in manual shift mode, BMW EfficientLightweight, on-demand operation of ancillary units, map-regulated oil pump, rear differential and transfer case with optimised efficiency, optimised aerodynamics (underside panelling, front spoiler, roof spoiler)
		partolling, nort spoliol, tool spoliol,

Combined I/100 km 13.0 - 12.8CO₂ 296 - 291 g/km Euro 6d-TEMP **Emission rating**

Specifications apply to ACEA markets/data relevant to homologation applies in part only to Germany (weight)

I/100 km

I/100 km

Fuel Consumption ECE with standard tyres

Urban

Extra-urban

The fuel consumption, CO₂ emission and electric power consumption figures are determined according to the European Regulation (EC) 715/2007 in the version applicable. The figures refer to a vehicle with basic configuration in Germany. The range shown considers the different sizes of the selected wheels/tyres and the selected items of optional equipment, and may vary during configuration.

The values are based on the new WLTP test cycle and are translated back into NEDC-equivalent values in order to ensure comparability between the vehicles. With respect to these vehicles, for vehicle-related taxes or other duties based (at least inter alia) on CO₂ emissions, the CO₂ values may differ from the values stated here (depending on national legislation).

Further information on official fuel consumption figures and specific CO₂ emission values of new passenger cars is included in the following guideline: 'Leitfaden über den Kraftstoffverbrauch, die CO₂-Emissionen und den Stromverbrauch neuer Personenkraftwagen' (Guide to the fuel economy, CO₂ emissions and electric power consumption of new passenger cars), which can be obtained free of charge from all dealerships, from Deutsche Automobil Treuhand GmbH (DAT), Hellmuth-Hirth-Str. 1, 73760 Ostfildern-Scharnhausen and at https://www.dat.de/co2/.

¹⁾ Oil change with filter ²⁾ Limited / with optional M Driver's Package

The new BMW X5 M. X5 M Competition.

		BMW X5 M Competition
Body		
No of doors/seats		5/5
Length/width/height (unladen)	mm	4938 / 2015 / 1748
Wheelbase	mm	2972
Track, front/rear	mm	1699 / 1688
Ground clearance	mm	212
Turning circle Fuel tank capacity	approx. I	
Engine oil 1)	арргол. і	10.0
Weight, unladen, to DIN/EU	kg	2310 / 2385
Max load to DIN	kg	690
Max permissible weight	kg	3000
Max axle load, front/rear	kg	1410 / 1630
Max trailer load, braked	kg	
(12%)/unbraked		3000 / 750
Max roofload/max towbar	kg	100 / 140
download		
Luggage comp capacity		650 – 1870
Air resistance	c _d x A	0.38 x 2.99
Power Unit		
Config/No of cyls/valves		V/8/4
Engine technology	Λ	7 TwinPower Turbo technology with cross-bank exhaust manifold: M TwinScroll
Engine technology		win turbocharger, indirect charge air cooling, High Precision Injection (maximum
	·	injection pressure: 350 bar), VALVETRONIC fully variable valve timing,
		Double-VANOS variable camshaft timing
Effective capacity	СС	4395
Stroke/bore	mm	88.3 / 89.0
Compression ratio	:1	10.0
Fuel		RON 98 (min. RON 91)
Max output	kW/hp	460 / 625
at	rpm	6000
Max torque	Nm	750
at	rpm	1800 – 5800
Electrical System		
Battery/installation	Ah/-	105 / luggage compartment
Datterymistaliation		100 / luggage compartment
Driving Dynamics and Safe	tv	
Suspension, front	-,	Adaptive M suspension with double wishbone axle in lightweight aluminium
		construction, M-specific kinematics and elastokinematics,
		Variable Damper Control
Suspension, rear	,	Adaptive M suspension with five-link axle in lightweight aluminium construction,
		M-specific elastokinematics, Variable Damper Control
Brakes, front		M compound brakes, vented, with six-piston fixed callipers
Brakes, rear		M compound brakes, vented, with single-piston floating callipers
Driving stability systems		Standard: DSC incl. ABS, ASC and M Dynamic Mode (MDM), can be switched off; CBC (Cornering Brake Control), DBC (Dynamic Brake Control), Dry Braking
		function, Start-Off Assistant, Active M Differential,
		DSC linked with M xDrive all-wheel drive
Safety equipment		Standard: airbags for driver and front passenger, side airbags for driver and front
3		assenger, head airbags for front and rear seats, three-point inertia-reel seatbelts
		on all seats with belt stopper, belt latch tensioner and belt force limiter in the
		front, crash-active front head restraints, crash sensors, tyre pressure indicator
Steering		Electric Power Steering (EPS) with M-specific Servotronic function and
01		variable sport ratio
Steering ratio, overall	:1	13.0
Tyres, front/rear		295/35 ZR21 107Y XL
Pime front/rear		315/30 ZR22 107Y XL 10.5J x 21 light-alloy
Rims, front/rear		10.55 x 2 1 light-alloy 11.5J x 22 light-alloy
		1 1.50 A ZZ light-alloy

BMW X5 M Competition

Power Transfer

M xDrive intelligent all-wheel drive, central transfer case with fully-variable multiplate clutch, fully-variable torque distribution between front and rear axle, rear differential with fully-variable Active M Differential, locking effect 0 – 100 per cent

Transmission	1		
Type of transmi	ission	Ei	ght-speed M Steptronic transmission with Drivelogic, transmission oil cooling
Gear ratios	1	:1	5.000
	II	:1	3.200
	III	:1	2.143
	IV	:1	1.720
	V	:1	1.313
	VI	:1	1.000
	VII	:1	0.823
	VIII	:1	0.640
	R	:1	3.478
Final drive		:1	3.154
Performance			
Power-to-weigh	nt ratio (DIN)	kg/kW	5.0
Output per litre		kW/l	104.7
Acceleration	0-100 km/h	S	3.8
Acceleration	0-200 km/h	S	13.4
Top speed		km/h	250 / 290 ²⁾
BMW Efficien	tDynamics		
BMW Efficient		В	rake Energy Regeneration, Electric Power Steering, Auto Start Stop function,
standard feature	,	on	Optimum Shift Indicator in manual shift mode, BMW EfficientLightweight, -demand operation of ancillary units, map-regulated oil pump, rear differential d transfer case with optimised efficiency, optimised aerodynamics (underside panelling, front spoiler, roof spoiler)
			p

with standard tyres Urban I/100 km 17.2 - 16.5 I/100 km 11.0 - 10.5 Extra-urban Combined I/100 km 13.0 - 12.8CO₂ 296 - 291 g/km Euro 6d-TEMP **Emission rating**

Specifications apply to ACEA markets/data relevant to homologation applies in part only to Germany (weight)

Fuel Consumption ECE

The fuel consumption, CO₂ emission and electric power consumption figures are determined according to the European Regulation (EC) 715/2007 in the version applicable. The figures refer to a vehicle with basic configuration in Germany. The range shown considers the different sizes of the selected wheels/tyres and the selected items of optional equipment, and may vary during configuration.

The values are based on the new WLTP test cycle and are translated back into NEDC-equivalent values in order to ensure comparability between the vehicles. With respect to these vehicles, for vehicle-related taxes or other duties based (at least inter alia) on CO₂ emissions, the CO₂ values may differ from the values stated here (depending on national legislation).

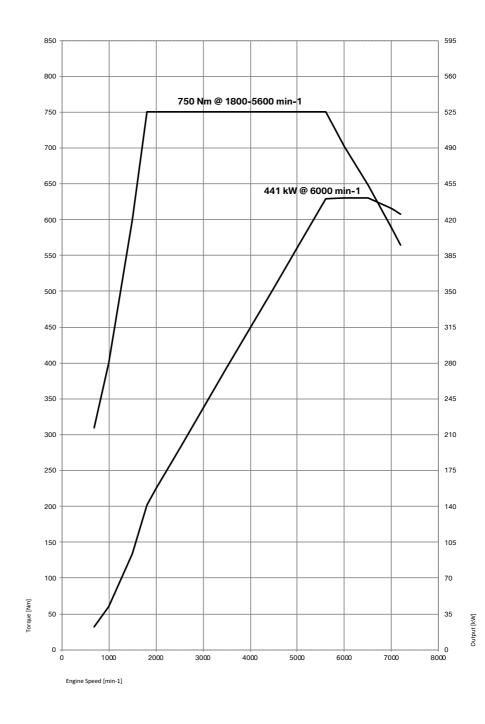
Further information on official fuel consumption figures and specific CO₂ emission values of new passenger cars is included in the following guideline: 'Leitfaden über den Kraftstoffverbrauch, die CO₂-Emissionen und den Stromverbrauch neuer Personenkraftwagen' (Guide to the fuel economy, CO₂ emissions and electric power consumption of new passenger cars), which can be obtained free of charge from all dealerships, from Deutsche Automobil Treuhand GmbH (DAT), Hellmuth-Hirth-Str. 1, 73760 Ostfildern-Scharnhausen and at https://www.dat.de/co2/.

¹⁾ Oil change with filter ²⁾ Limited / with optional M Driver's Package

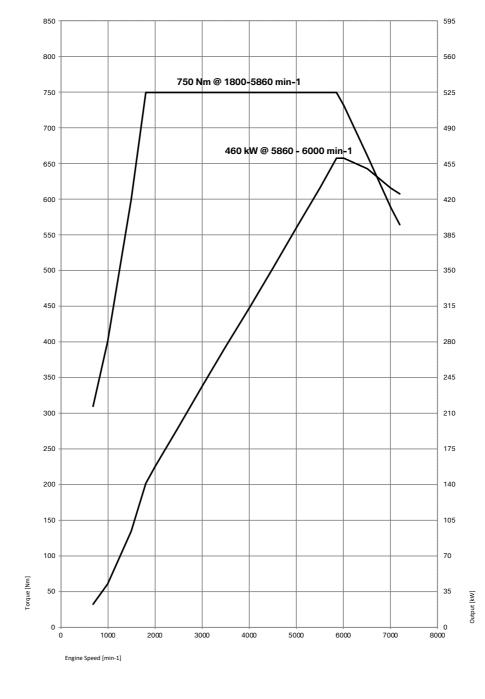
BMW Media Information 10/2019 Page 5

Output and torque diagrams. The new BMW X5 M. X5 M.





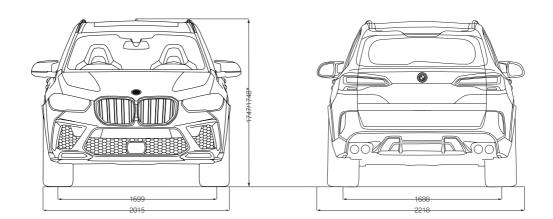
The new BMW X5 M. X5 M Competition.

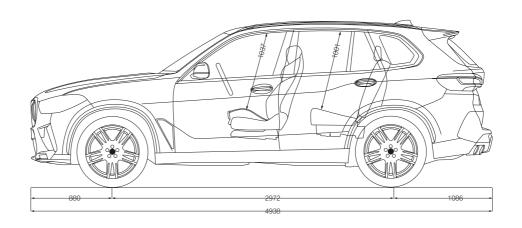


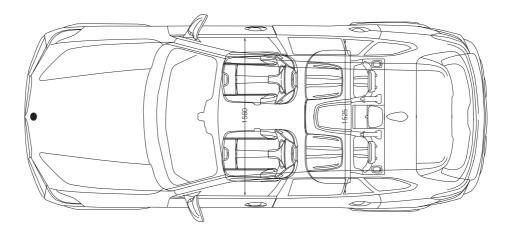
BMW Media Information 10/2019 Page 7

Exterior and interior dimensions. The new BMW X5 M.









^{*} X5 M Competition