06/2017 Page 1

Specifications. The new **BMW X3**.



M40i.

		BMW X3 M40i
De de		
Body		F I F
No of doors/seats		5/5
Length/width/height (unladen)	mm	4716/1897/1676
Wheelbase	mm	2864
Track, front/rear	mm	1610/1594
Ground clearance	mm	204
Turning circle	m	12.1
Fuel tank capacity	approx.	65
	ltr	
Engine oil ¹⁾	ltr	6.5
Weight, unladen, to DIN/EU	kg	1810/1885
Max load to DIN	kg	640
Max permissible weight	kg	2455
Max axle load, front/rear	kg	1190/1375
Max trailer load, Braked (12%)/unbraked	kg	2400/750
Max roofload/max towbar	kg	100/100
download		
Luggage comp capacity	ltr	550–1600
Air resistance	C _d x A	0.33 x 2.65
Power Unit		
Config/No of cyls/valves		in-line/6/4
Engine technology		M Performance TwinPower Turbo technology: TwinScroll turbocharger
		High Precision Direct Injection, VALVETRONIC fully variable valve control Double-VANOS variable camshaft timing
Effective capacity	CC	2998
Stroke/bore	mm	94.6/82.0
Compression ratio	:1	11.0
Fuel		min. RON 91
Max output	kW/hp	265/360
at	rpm	5500-6500
Max torque	Nm/lb-ft	500/369
at	rpm	1520–4800
		
Electrical System Battery/installation	Ah/–	92/ luggage compartment
Driving Dynamics and Safet Suspension, front	iy .	Aluminium double joint enring strut eve
		Aluminium double-joint spring strut axle
Suspension, rear		Five-link axle in lightweight steel construction
Brakes, front	Four-piston fixed-calliper disc brakes / vented	
Brakes, rear		Double-piston floating-calliper disc brakes / vented
Driving stability systems	E	andard: DSC incl. ABS and DTC (Dynamic Traction Control), CBC (Cornering Brake Control), DBC (Dynamic Brake Control), Dry Braking function, Fading pompensation, Start-Off Assistant, DSC networked with xDrive all-wheel-drive system, Hill Descent Control, Performance Control; optional: Dynamic Damper Control)
Safety equipment	St	andard: airbags for driver and front passenger, side airbags for driver and front
	SE	passenger, head airbags for front and rear seats, three-point inertia-reel atbelts on all seats with belt stopper, belt latch tensioner and belt force limiter
Otanian		at the front seats, crash sensors, tyre defect indicator
Steering		ectric Power Steering (EPS) est. available from 12/17, variable sport steering
Steering ratio, overall	:1	16.8
Turoo front/roor		245/45 R20 103W XL
Tyres, front/rear		275/40 R20 106W XL
Rims, front/rear		275/40 R20 106W XL 8.0J x 20 light alloy/

Information

06/2017 Page 2

			BMW X3 M40i
Transmissio	n		
Type of transr			8-speed Sport Steptronic
Gear ratios		:1	5.000
		:1	3.200
		:1	2.143
	IV	:1	1.720
	V	:1	1.314
	VI	:1	1.000
	VII	:1	0.822
	VIII	:1	0.640
	R	:1	3.456
Final drive		:1	3.385
Performance	9		
Power-to-weight ratio kg/kW		g/kW	6.8
Output per litre kW/ltr		W/ltr	88.4
0–100 km/h		Sec	4.8
In 5th gear	80–120 km/h	sec	
Top speed		km/h	250

BMW EfficientDynamics

BMW EfficientDynamics standard features

Brake Energy Regeneration with recuperation display, Electric Power Steering (EPS), Auto Start Stop function, ECO PRO mode, coasting function, intelligent lightweight construction, optimised aerodynamic attributes, on-demand operation of ancillary units, map-regulated oil pump, detachable a/c compressor, differential with optimised-warm-up behaviour, tyres with reduced rolling resistance

Fuel Consumption ECE²⁾

Urban	l/100 km	11.1–10.8	
Extra-urban	l/100 km	7.0–6.7	
Combined	l/100 km	8.4–8.2	
CO ₂	g/km	193–188	
Emission rating		EU6	

Specifications apply to ACEA markets/data relevant to homologation apply in part only to Germany (weight)

 $^{1)}$ Oil change $^{2)}$ Fuel consumption and CO_2 emissions depend on the selected tyre format

06/2017 Page 3

The new BMW X3. xDrive20d, xDrive30d.

		BMW X3 xDrive20d	BMW X3 xDrive30d	
Body				
No of doors/seats		5/5	5/5	
Length/width/height (unladen)	mm	4708/1891/1676	4708/1891/1676	
Wheelbase	mm	2864	2864	
Track, front/rear	mm	1620/1636	1620/1636	
Ground clearance	mm	204	204	
Turning circle	m	12.0	12.0	
Fuel tank capacity	app. ltr	60	68	
Engine oil ¹⁾	ltr	5.0	6,5	
Weight, unladen, to DIN/EU	kg	1750/1825	1820/1895	
Max load to DIN	kg	660	660	
	ĸy	000	000	
Max permissible weight	kg	2420	2500	
Max axle load, front/rear	kg	1135/1395	1190/1415	
Max trailer load,	kg	2400/750	2400/750	
Braked (12%)/unbraked				
Max roofload/max towbar	kg	100/100	100/100	
download				
Luggage comp capacity	ltr	550-1600	550-1600	
Air resistance	c _d x A	0.29 x 2.65	0.29 x 2.65	
Dower Unit				
Power Unit Config/No of cyls/valves		in-line/4/4	in-line/6/4	
Engine technology	DM	W TwinPower Turbo technology: variable-ge		
Engine technology	DIVI	rail direct injectio		
Effective capacity		1995	2993	
Stroke/bore	00	90.0/84.0		
	1		90.0/84.0	
Compression ratio	:1	16.5	16.5	
Fuel Max autout	I/M/bp	diesel	diesel	
Max output	kW/hp	140/190	195/265	
at May targue	rpm Nm/lb-ft	4000 400/295	4000 620/457	
Max torque at	rpm	1750-2500	2000-2500	
	.p.m	1100 2000		
Electrical System				
Battery/installation	Ah/–	80/ luggage compartment	92/ luggage compartment	
Driving Dynamics and Safe	tv			
Suspension, front		Aluminium double-joint spri	ng strut axle	
Suspension, rear		Five-link axle in lightweight of	-	
Brakes, front		Single-piston floating-calliper dis		
Brakes, rear	Single-piston floating-calliper disc brakes / vented			
Driving stability systems	Star	ndard: DSC incl. ABS and DTC (Dynamic Tr		
3	Brake Control), DBC (Dynamic Brake Control), Dry Braking function, Fading			
	Compensation, Start-Off Assistant, DSC networked with xDrive all-wheel-drive			
	system, Hill Descent Control, Performance Control;			
		optional: Dynamic Dampe		
Safety equipment	Star	ndard: airbags for driver and front passenger		
		enger, head airbags for front and rear seats,		
	on al	I seats with belt stopper, belt latch tensioner	and belt force limiter at the front	
		seats, crash sensors, tyre de		
Steering		ctric Power Steering (EPS) est. available fror	n 12/17, variable sport steering	
Steering ratio, overall	:1	16.8	16.8	
Tyres, front/rear		225/60 R18 104W XL	225/60 R18 104W XL	
Rims, front/rear		7.0J x 18 light alloy	7.0J x 18 light alloy	

06/2017 Page 4

			BMW X3 xDrive20d	BMW X3 xDrive30d	
Transmissio	n				
Type of transr	nission		8-speed Steptronic	8-speed Steptronic	
Gear ratios	1	:1	5.000	5.000	
		:1	3.200	3.200	
		:1	2.143	2.143	
	IV	:1	1.720	1.720	
	V	:1	1.314	1.313	
	VI	:1	1.000	1.000	
	VII	:1	0.822	0.823	
	VIII	:1	0.640	0.640	
	R	:1	3.456	3.478	
Final drive		:1	3.231	2.813	
Performance)				
Power-to-weig	ght ratio	kg/kW	12.5	9.3	
Output per litr	e	kW/ltr	70.2	65.2	
0–100 km/h		sec	8.0	5.8	
In 5th gear	80–120 km/h	Sec			
Top speed		km/h	213	240	
BMW Efficie	ntDynamics				
BMW EfficientDynamics			Brake Energy Regeneration with recuperation display, Electric Power Steering		
standard features			(EPS), Auto Start Stop function, ECO PRO mode, coasting function, intelligent lightweight construction, optimised aerodynamic attributes, on-demand operation of ancillary units, map-regulated oil pump, differential with optimised- warm-up behaviour, tyres with reduced rolling resistance		

Fuel Consumption ECE ²⁾				
Urban	l/100 km	5.8–5,4	6.6–6.3	
Extra-urban	l/100 km	5.2-4.8	5.7–5.3	
Combined	l/100 km	5.4–5.0	6.0–5.7	
CO ₂	g/km	142-132	158–149	
Emission rating	-	EU6	EU6	

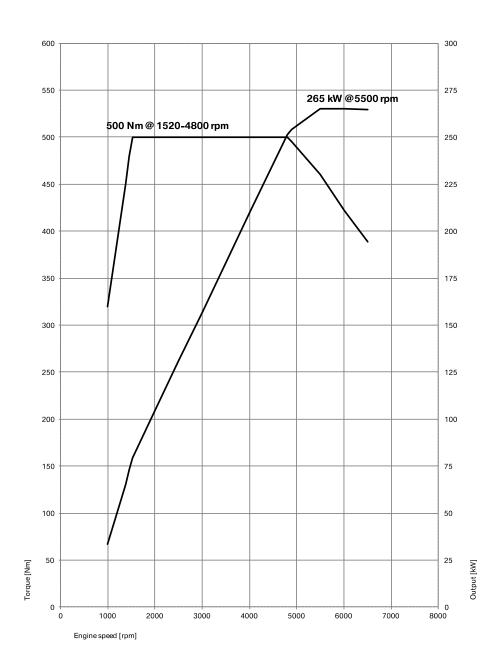
Specifications apply to ACEA markets/data relevant to homologation apply in part only to Germany (weight)

 $^{1)}$ Oil change $^{2)}$ Fuel consumption and CO_2 emissions depend on the selected tyre format

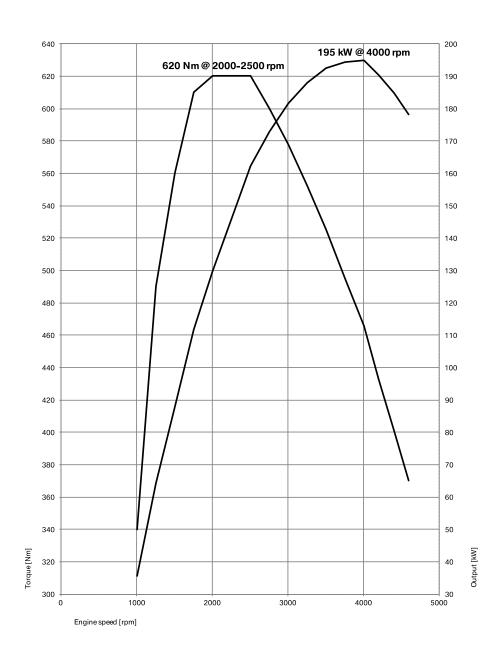
06/2017 Page 5

Output and torque diagrams The new BMW X3. M40i.

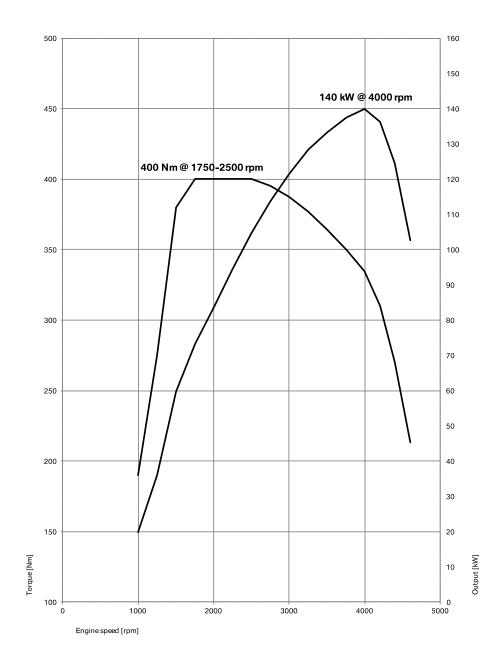




06/2017 Page 6 The new BMW X3. xDrive 30d.



06/2017 Page 7 The new BMW X3. xDrive 20d.



06/2017 Page 8 Exterior and interior dimensions. The new BMW X3.



