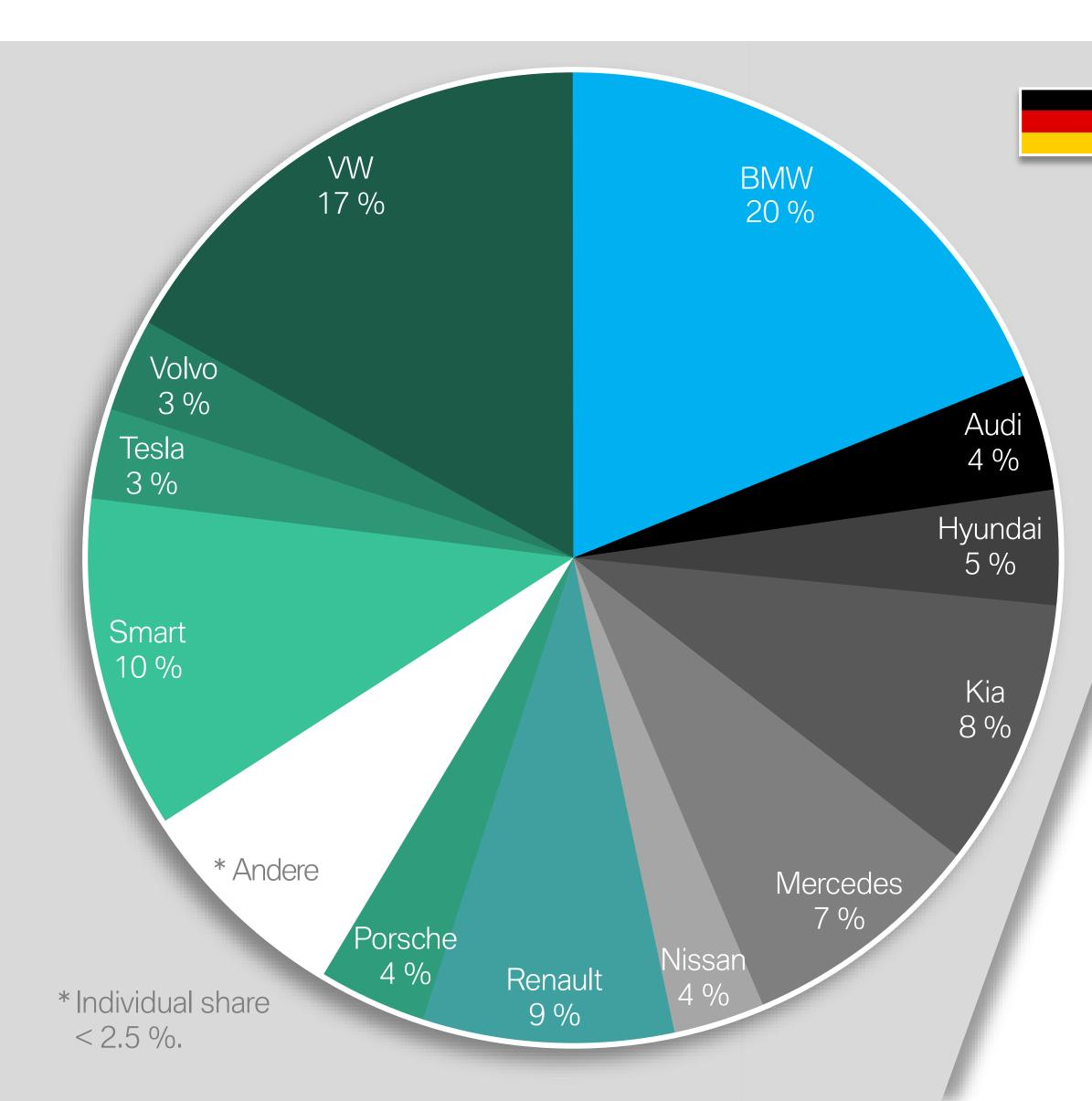
Infographics on Electromobility (January 2019)

Publisher: BMW Group Corporate Communications Electromobility

Last Update: 04.01.2019

Contact: presse@bmw.de

ELECTROMOBILITY IN GERMANY. SHARE IN NEW REGISTRATIONS BY BRAND.



BMW Infographic

Data source: IHS Markit New Registrations 2018. 04.01.2019 report.

Geography/Country coverage: Germany

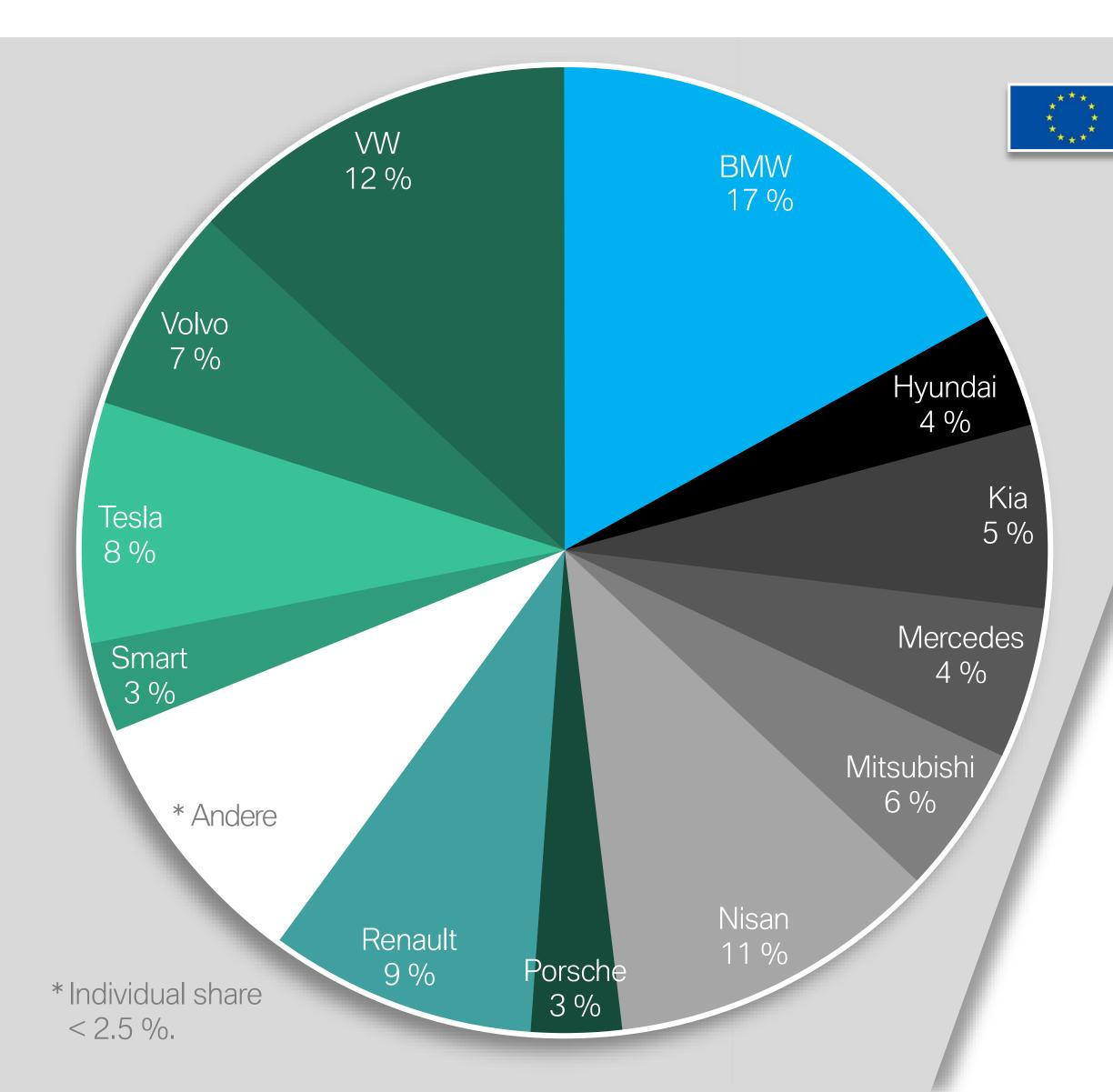
Vehicle Type: Passenger Cars

Propulsion: Electric, Electric w. REX, Electric w/o REX, PHEV Diesel and PHEV Petrol





ELECTROMOBILITY IN EUROPE. SHARE IN NEW REGISTRATIONS BY BRAND.



BMW Infographic

Data source:

IHS Markit New Registrations 2018. 04.01.2019 report.

Latest available month varies per country.

Geography/Country coverage: Austria, Belgium, Bulgaria, Croatia, Czech Republic, Denmark, Estonia, Finland, France, Germany, Greece, Hungary, Iceland, Ireland, Italy, Latvia, Lithuania, Luxembourg, Malta, Netherlands, Norway, Poland, Portugal, Romania, Slovakia, Slovenia, Spain, Sweden, Switzerland, United Kingdom.

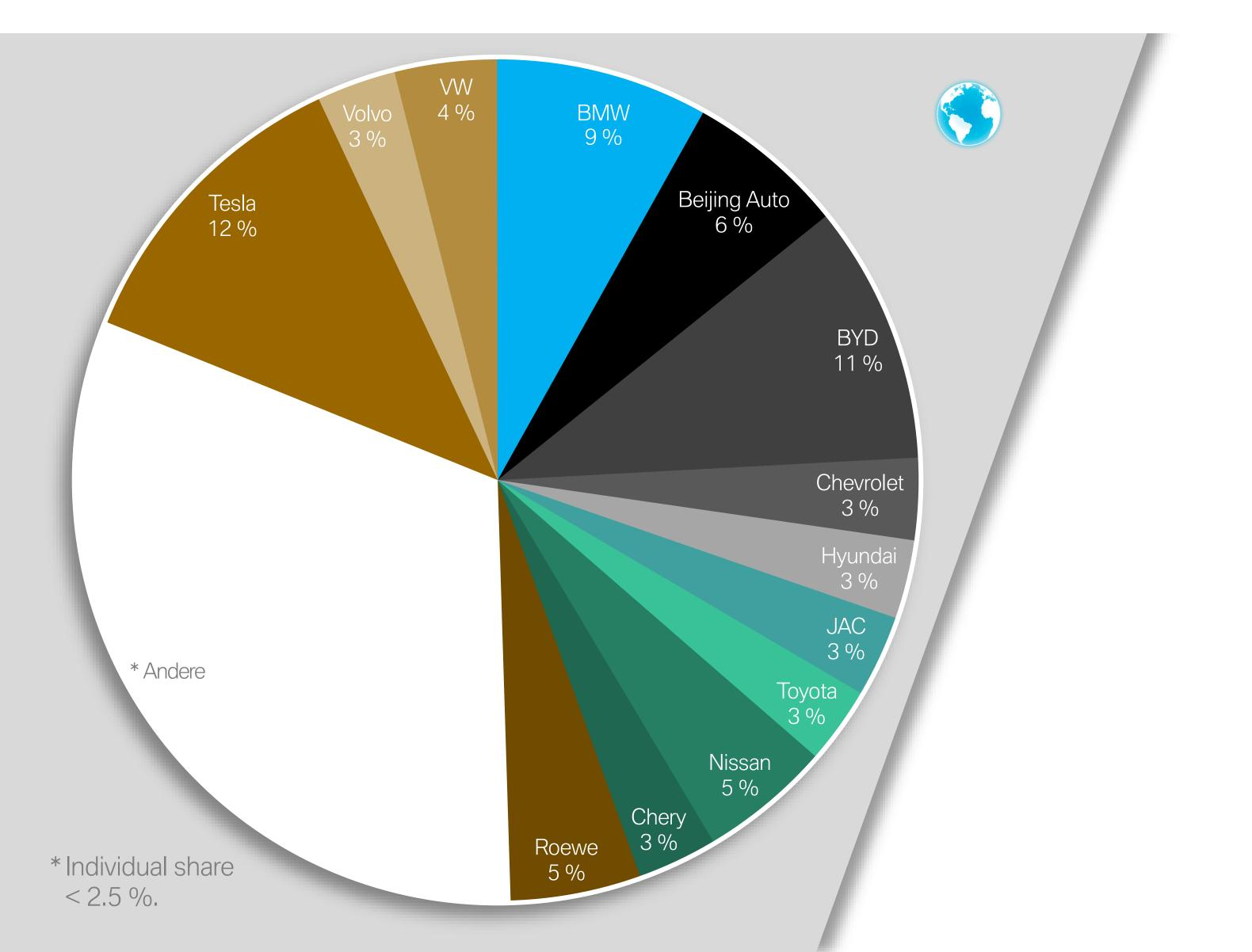
Vehicle Type: Passenger Cars

Propulsion: Electric, Electric w. REX, Electric w/o REX, **PHEV Diesel and PHEV Petrol**





ELECTROMOBILITY GLOBALLY. **SHARE IN NEW REGISTRATIONS BY BRAND.**



BMW Infographic

Data source:

IHS Markit New Registrations 2018. 04.01.2019 report. Latest available month varies per country.

Geography/Country coverage:

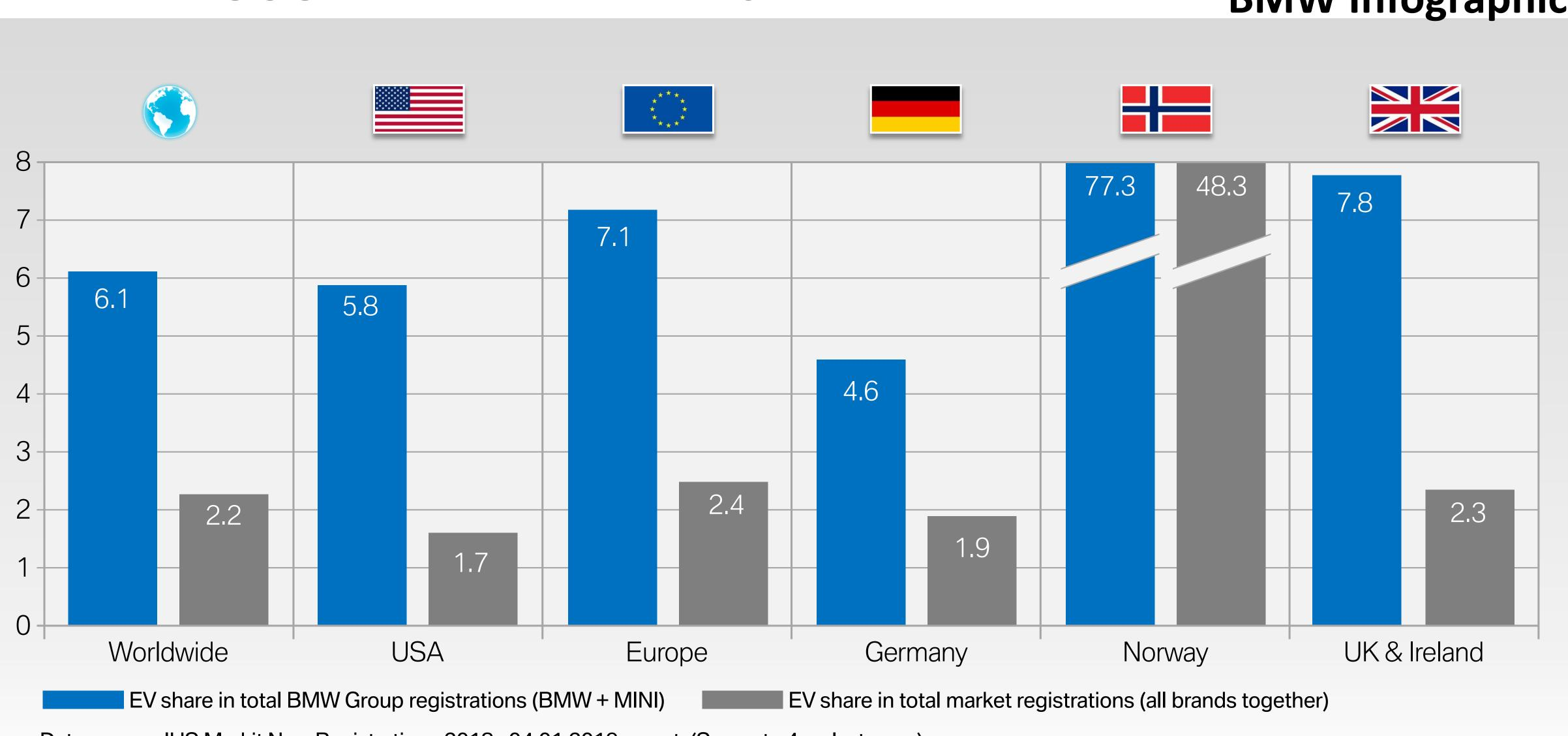
Argentina, Australia, Austria, Belgium, Brazil, Bulgaria, Canada, Chile, China, Croatia, Czech Republic, Denmark, Estonia, Finland, France, Germany, Greece, Hong Kong, Hungary, Iceland, India, Indonesia, Ireland, Israel, Italy, Japan, Latvia, Lithuania, Luxembourg, Malaysia, Malta, Mexico, Netherlands, New Zealand, Norway, Philippines, Poland, Portugal, Romania, Russia, Singapore, Slovakia, Slovenia, South Africa, South Korea, Spain, Sweden, Switzerland, Taiwan, Thailand, Turkey, United Kingdom, USA, Venezuela.

Vehicle Type: Passenger Cars

Propulsion: Electric, Electric w. REX, Electric w/o REX, **PHEV Diesel and PHEV Petrol**



ELECTROMOBILITY BY COUNTRY. SHARE IN THE EV* SEGMENT. BMW VERSUS MARKET-AVERAGE.

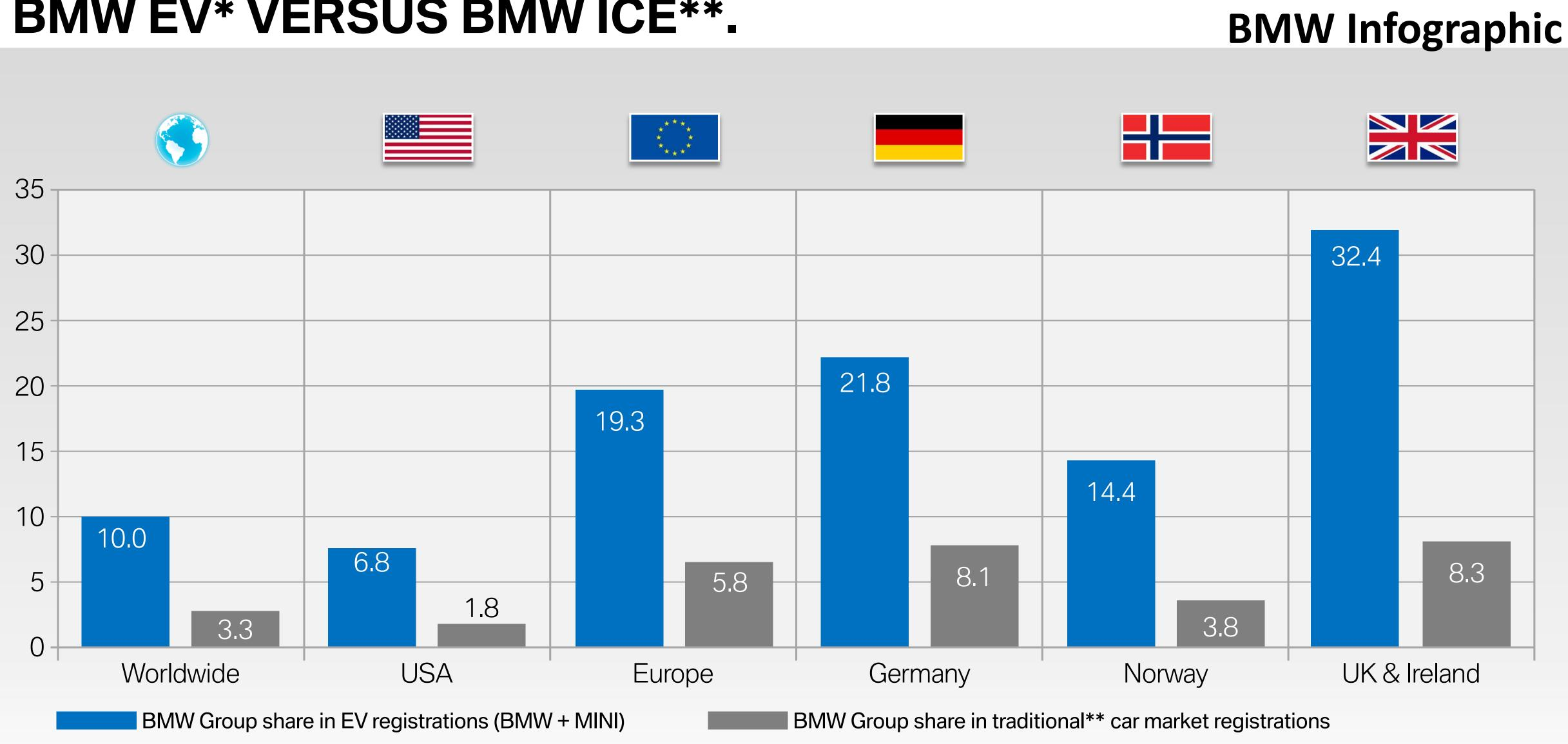


Data source: IHS Markit New Registrations 2018. 04.01.2019 report. (See note 4 on last page)

Varket shares (%)

BMW Infographic

ELECTROMOBILITY BY COUNTRY. SHARE IN NEW REGISTRATIONS. **BMW EV* VERSUS BMW ICE**.**



Data source: IHS Markit New Registrations 2018. 04.01.2019 report. (See note 5 on last page)

Market shares (%)

Note (4), (5)

* "EV" means: Battery electric vehicles or Plug-In-Hybrid vehicles ** "ICE" and "traditional" mean: Internal combustion engine

Data source: IHS Markit New Registrations 2018. 04.01.2019 report. Latest available month varies per country.

Geography/Country coverage:

Argentina, Australia, Austria, Belgium, Brazil, Bulgaria, Canada, Chile, China, Croatia, Czech Republic, Denmark, Estonia, Finland, France, Germany, Greece, Hong Kong, Hungary, Iceland, India, Indonesia, Ireland, Israel, Italy, Japan, Latvia, Lithuania, Luxembourg, Malaysia, Malta, Mexico, Netherlands, New Zealand, Norway, Philippines, Poland, Portugal, Romania, Russia, Singapore, Slovakia, Slovenia, South Africa, South Korea, Spain, Sweden, Switzerland, Taiwan, Thailand, Turkey, United Kingdom, USA, Venezuela.

Vehicle Type: Passenger Cars

Propulsion: Electric, Electric w. REX, Electric w/o REX, PHEV Diesel and PHEV Petrol

