



BMW GROUP ANNUAL CONFERENCE 2024.

MARCH 21, 2024.

BMW GROUP STATEMENT ON FULL YEAR 2023 RESULTS.

WALTER MERTL

Member of the Board of Management of BMW AG, Finance



BMW GROUP WITH STRONG PERFORMANCE AND SOLID SALES INCREASE.

Sales worldwide: 2.55 million vehicles

BEV sales: more than 375,000 units

(approx. 15.0% of total sales)

Auto EBIT Margin of 9.8%

Auto EBIT Margin of 10.8%

(without effects from BBA full consolidation)

Group EBT margin of 11.0%

CO₂ fleet emissions (EU): 102.1 grams per kilometer



BMW GROUP.

Strong earnings with double-digit EBT margin.

| | 2023 | 2022 | Change |
|--|---------|---------|-----------|
| Revenues Group [in m€] | 155,498 | 142,610 | +9.0% |
| Group Earnings before tax Reported [EBT; in m€] | 17,096 | 23,509 | -27.3% |
| Group Earnings before tax excl. BBA¹ [EBT; in m€] | 17,096 | 15,860 | +7.8% |
| Group EBT Margin Reported | 11.0% | 16.5% | -5.5%-pts |
| Earnings per share excl. BBA¹ [in €] | 17.67 | 15.66 | +12.8% |

¹revaluation effect in 2022



AUTOMOTIVE RETAIL UNITS, BEV UNITS, AUTO REVENUE AND AUTO EBIT.

Sequential development 2022 and 2023.

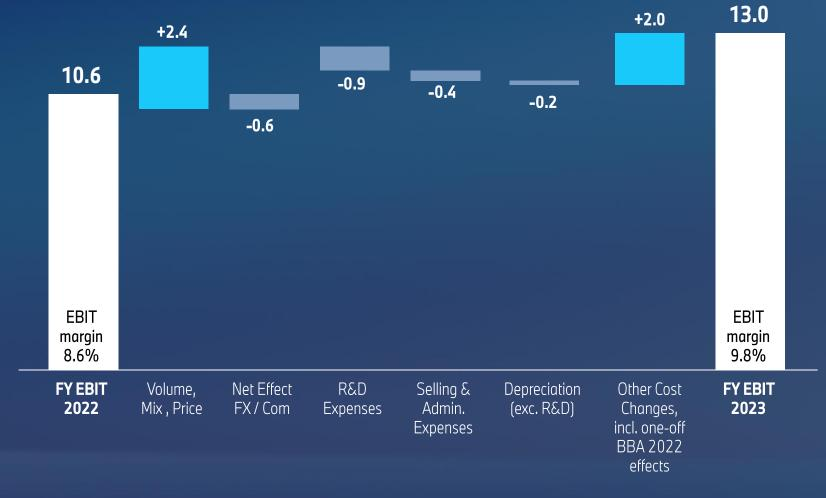


BMW Group Annual Conference March 2024 - 5 -

AUTOMOTIVE SEGMENT EBIT.

Positive year-on-year development.

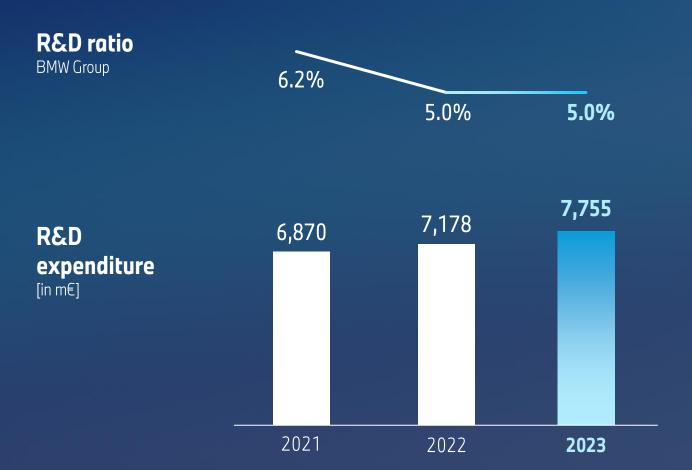
[in bn€]





R&D EXPENDITURE AGAIN AT A HIGH LEVEL.

Ratio stable due to higher revenues.

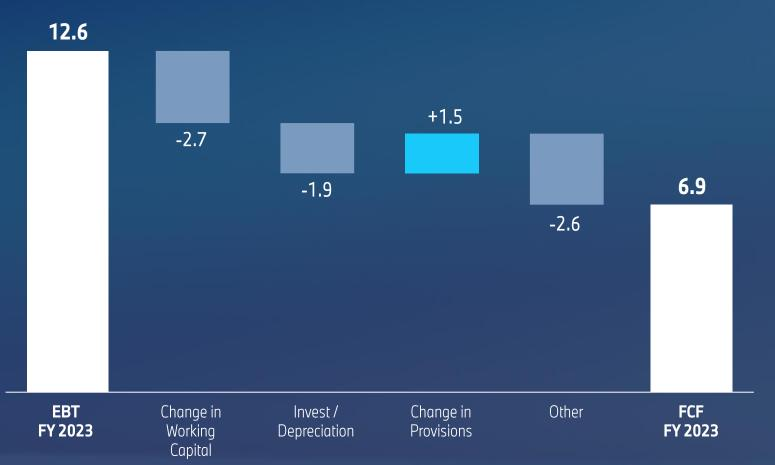




AUTOMOTIVE SEGMENT FREE CASH FLOW.

Reconciliation EBT – FCF at FY23.

[in bn€]

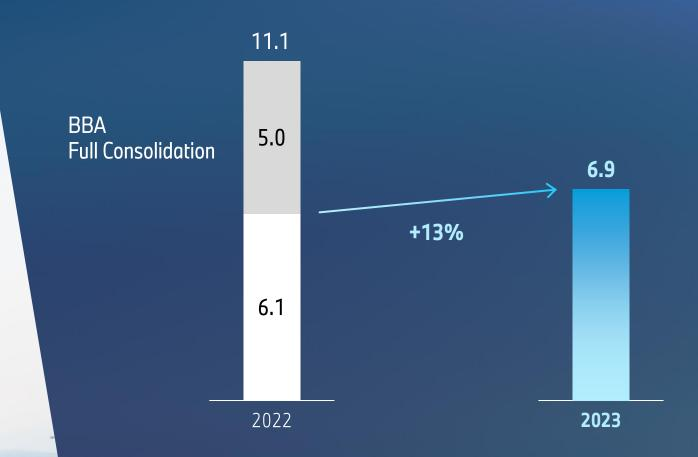




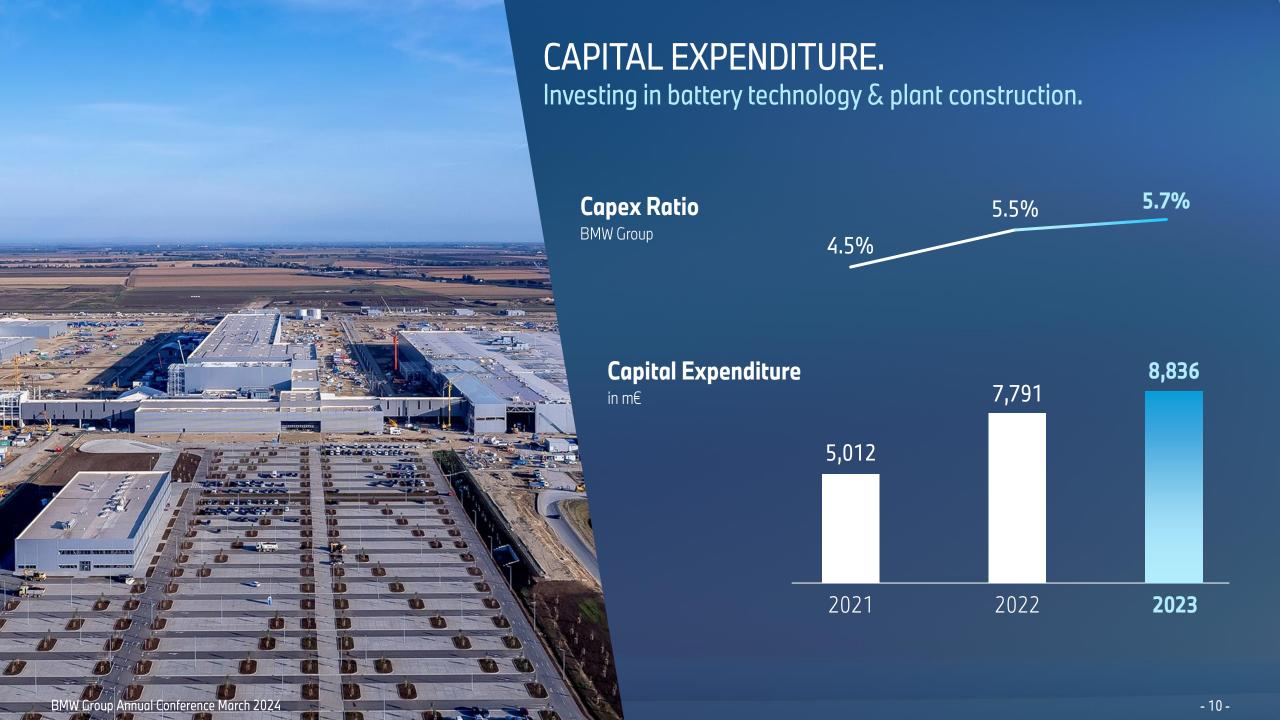
FREE CASHFLOW.

Increase in operational Free Cashflow year-on-year.

[in bn€]







FINANCIAL SERVICES SEGMENT.

Positive trend in new contracts over the year.

| | 2023 | 2022 | Change |
|--|-----------|-----------|-----------|
| New contracts with customers | 1,542,514 | 1,545,490 | -0.2% |
| Penetration Rate | 38.2% | 41.0% | -2.8%-pts |
| Total volume of new customer contracts [in m€] | 57,333 | 55,449 | +3.4% |
| Earnings before tax [EBT; in m€] | 2,962 | 3,205 | -7.6% |
| Return on Equity | 17.2% | 17.9% | -0.7%-pts |



MOTORCYCLES SEGMENT.

Record sales result in the centennial year.

| | 2023 | 2022 | Change |
|---|---------|---------|--------|
| Deliveries [in units] | 209,066 | 202,895 | +3.0% |
| Revenues [in m€] | 3,214 | 3,176 | +1.2% |
| EBIT Margin | 8.1% | 8.1% | - |
| Earnings before interest and tax [EBIT; in m€] | 259 | 257 | +0.8% |



BMW Group Annual Conference March 2024

OTHER ENTITIES / INTERSEGMENT ELIMINATIONS.

| [Earnings before Tax; in m€] | 2023 | 2022 | Change |
|-------------------------------|--------|--------|--------|
| Automotive | 12,642 | 18,918 | -33.2% |
| Motorcycles | 258 | 269 | -4.1% |
| Financial Services | 2,962 | 3,205 | -7.6% |
| Other Entities / Eliminations | 1,234 | 1,117 | +10.5% |
| Group | 17,096 | 23,509 | -27.3% |



BMW Group Annual Conference March 2024



DIVIDEND AND INCREASED PAYOUT RATIO.



^{* 2022} includes one-off revaluation effect from full consolidation of BBA

2024.
Capex and R&D peak.

Capex ratio above 6%

R&D ratio above 5%

Auto Free Cashflow above €6 billion



OUTLOOK 2024.

Our strong performance today is paving our road to tomorrow's continued success.



Group earnings before tax Slight decrease

Size of workforceSlight increase



DeliveriesSlight increase

EBIT margin 8 - 10%

Return on Capital Employed 15 - 20%



DeliveriesSlight increase

EBIT margin 8 - 10%

Return on Capital Employed 21 - 26%



Return on Equity 14 - 17%

For terminology and ranges the BMW Group uses as a basis when forecasting key performance indicators, see p. 335 in the BMW Group Report 2023

BMW Group Annual Conference March 2024 - 16 -

CONSUMPTION AND EMISSION DATA.

BMW i5 M60 xDrive.

Power consumption in kWh/100km WLTP (combined): 20.6 - 18.2; CO_2 emissions in g/km: 0.

BMW i5 eDrive40.

Power consumption in kWh/100km WLTP (combined): 18.9 - 15.9; CO_2 emissions in g/km: 0.

BMW i7 M70 xDrive.

Power consumption in kWh/100km WLTP (combined): 23.8 - 20.8; CO_2 emissions in g/km: 0.

BMW X2 M35i xDrive.

Fuel consumption in kWh/100km WLTP (combined): 8.0 - 7.7; CO_2 emissions in g/km: 181 - 174.

BMW iX2 xDrive30.

Power consumption in kWh/100km WLTP (combined): 17.7 - 16.3; CO_2 emissions in g/km: 0.

BMW Group Annual Conference March 2024 - 17 -